

This manual is aiming to be a basic guideline for establishing and running a mobile restoration service named as Nomadic Restoration Vehicle - NoReV*. This mobile restoration service can be used for inner city areas which are having civil architecture, in some cases also having a cultural heritage value that are currently serving as residential areas for low income people. These houses are threatened both by the structural weaknesses came by time and the lack of even basic maintenance done by the habitants whom have different priorities in daily life and lacking economic resources. Small scale interventions like mending leaking pipes, fixing windows and doors would have a dramatic affect in long term for the well being of housing structures and increasing environmental quality. Local and Central Governments are becoming poor to directly intervene to deteriorated areas for restoration, upgrading or redevelopment. For those areas, NoReV service will provide sustainable interventions, since it includes enablement by training the inhabitants.

The NoReV idea takes its starting point from a group producing low cost rental housing for the youth in Helsinki, called *Oranssi* (http://www.oranssi.net). The former squatter group Oranssi is a unique functioning example of a local community preserving and restoring historical wooden houses within a

STARTING

sustainable idealist system, combining independence with market capitalist strategies (mainly unspoken within the organization). In Tallinn and other cities in the Baltic region there are houses in desperate need of repair of the same type as restorated by the group in Helsinki. Because of this locational and organizational advantage the Oranssi group acts as an interesting partner in the construction of a Nomadic Restoration Vehicle. Taking Oranssi as a basis, NoReV project searches for the possibility to establish a mobile, flexible and distributed service for a sustainable, basic level upgrading in the historical city center. This model and schema is open to change and also encouraging the local groups to modify it according to their needs, local circumstances.

This manual is arranged as main tasks on a timeline and each task field includes sub tasks such as organizing meetings, organizing workshops or giving initial training.

financial condi-

tions, social and

struc-

physical

ture.

*Nomadic Restoration Vehicle-NoReV manual is prepared by Evren Uzer and Otto Von Busch (roomservices@gmail.com). Initial studies have been made by great contribution of Nordic Institute of Contemporary Art –NIFCA Helsinki/Suomenlinna within

> the artist in residency period in March 2005. The manual is a part of a process to raise the concerns and interest of the involved partners and lowering

> > the threshold for its construction if these same partners find a common ground for collaboration for the interested cities. We hope to produce a toolbox and manual for local groups, but also municipalities, in the Baltic region to anchor

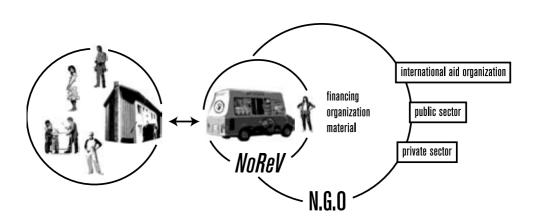
the project firmly into a sustainable and relevant service according to their specific needs.



Establishing a local NoReV basis

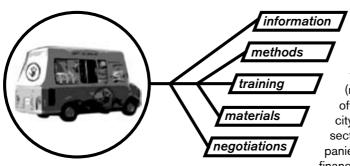
A prolific implementation of NoReV service, takes its strength from a community having the will and power to change their environment to better. In order to win the people's courage and convince them this will be an intervention to increase the level of their life quality, instead of a central power coming to the area and ordering how things should be better, there should be someone who is close to their lives and the interventions should be within the limits of their request.

A Local NGO for basis of NoReV would be ideal, because of advantages in former experience, being familiar with the area and structures and problem into some extent; these will be facilitator points in the general process. This local NGO will be an in-between structure within inhabitants and institutions relationship. Main responsibilities will be organization of the whole process, communication between inhabitants and stakeholders, distribution of information, fundraising and supplying material and tools.





This task stage includes defining the target area, ideally proposing three alternatives for establishing NoReV service and defining the stakeholders in the process. These



stakeholders who will take part in the common decision making process will be from; local NGO, representatives from public sector (municipality, city planning office, conservation board, city museum, etc.), private sector (construction companies who are interested in financial contribution).

institutions (culture and art institutions, international NGO representatives) and active local inhabitants.

- > Defining the target area
- > Defining the stakeholders who are specialized and/or effect on physical, social, legal, economic and organizational issues on the proposed project.
- > Reaching wide range of representatives as stakeholders.
- > Meeting individually and convincing these stakeholders on the benefits of the project and gathering them in a meeting.

Hints: Main idea is to gather people who have expertise and effect on physical, social, legal, economic and organizational issues on the proposed project. These stakeholders will be briefly informed on the project and convinced to gather in a meeting with the others.

> Which target area(s) do you plan to work on?	> Who are the stakeholders?
> What can NoReV contribute with in this area?	> Who may give sugge- stions and/or make critique and contribution on physical/ structural issues and on urban planning?
	> Who may give sugge- stions and/or make critique and contribution on social structure?

> Who may give suggestions and/or make critique and contribu-	> What are the contacts of the people suggested?
tion on legal issues?	Who will contact them?
(
> Who may give sugge-	
stions and/or make critique	
and contribution on economic	
issues, fundraising and cost calculation?	
> Who may give sugge-	
stions and/or make critique	
and contribution on	
organizational issues?	
organizationar 100000.	
> Who may give sugge-	
stions and/or make critique	((
and contribution on	//
organizational issues?	((
	> Set a time for the
	meeting:
	intenny:

MEETING

This stage includes meeting and discussion of the project schema and service area alternatives with the stakeholders. This meeting includes presentation, problem tree making and three stages of idea production in a one day workshop format. Problem tree making is a discussion on core prob-

lematic of 'deterioration of houses' and its causes and effects, and in idea production is a three phase composed of critique, visioning and implementation

that are on the economic social, physical, legal and organizational issues of the project.


> Meeting with stakeholders

> Presenting the project briefly

- > Presenting the area alternatives and discussing with stakeholders
- > Making a common problem tree for the chosen area with the stakeholders
- > Critique of the bad affects and/or weak sides of the project (in physical, social, economic, organizational and legal means)
- > Visioning what could be done and arranging them in order of priority
- > Production of concrete implementation ideas, stakeholders' explanation of how they can contribute to each stage.

Hints: Every idea is valued in the meeting, preferably directed by an unbiased and open-minded coordinator. In problem tree making everyone should be evaluating the core problematic of 'deterioration of houses' and its causes and

effects according to



ground. All parts of the projects should be discusses economic as well as social and physical aspects. (Basic costs like car, two people as NOREV crew, basic tools, material, publication of information sheets, questionnaires, newsletter, etc. and the ways to provide them should be discussed)

It's important that people should feel themselves relaxed and even playful during this discussion meeting/workshop and feel free to speak out every idea. Model game or using paper cut house, car, institution models can be helpful in this.

Try the foldable figures in the end of the manual on a sketch or map of the area.



> How will you choose the area? Why?	> What are the critiques on weak sides of the project and views/ideas in the context of the application area?
> How does your problem	> What are the ideas to
tree look like in the end	improve the visions of the
of common discussion?	project and possibilities of the area
	within the project context?
causes:	
core problem: effects:	> What are the ideas for implementation?

> How will each stakeholder/participant contribute to this process?	> How many houses do you plan to visit and bring service to, approximately?
> Hint of costs: Basic costs:	> What kind of service do you plan to bring?
car; crew of two people; basic tools; information sheets, flyers:	
> Varying costs material; special tools:	> Is there any special issue related to the area in means of social pattern? (Ethnic tension, social structure, homogeneity, heterogeneity, etc.) If there is any, how do you plan to take this into consideration?
> How will you manage the basic and varying costs?	

> Is there any urban planning or architectural limitation or rule that you have to consider for the chosen area? (chosen area is a green area in the urban plan in ten years, or houses are under strict protection because of their historical value and you have to consult to an expert, etc.) If there is any, how do you plan to consider this?	> What is the final plan on organizational pattern of NoReV and roles of stakeholders?
> Is there any legal issue that you have to consider?	

PREPARING

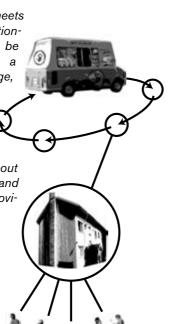
This stage includes preparation of general work plan, information sheets on the NoReV service and questionnaires for the inhabitants. This task stage aims to prepare the general framework as a sum-up of meeting with the stakeholders and also preparation for gathering information from the target work area.

- > Preparing general work plan, as a sum-up of the meeting with the stake holders and modifying the process if necessary.
- > Preparing information sheets
- > Preparing questionnaires

Hints:

sion.

Information sheets and question-naires should be prepared in a basic language, avoiding complicated technical terms, and should be clear about the process and the service provi-



> What are the results of the meeting?

> Do you need to organize
any more meetings or to
prepare applications for economic,
organizational, social, physical or
legal issues?

> What do you think the tenants need to know about NoReV?	> What form will the information media take?
]
> What do you need to	1
know about people and	
houses for bringing NoReV service to the area?	/ /
	Does your questionnaire include
	Information on inhabitants; technical skills, experi- ences as skilled and non-skilled work, their available
	time for initial visit, common training and working
	hours, their assumed total contribution in work: Information on houses; specialty, condition, needs in
	a priority order details of the needs



This task stage is for informing inhabitants about the NoReV service with information sheets and local meeting(s) with the target population and distributing questionnaires asking physical needs in their apartments, their order of priority for themselves, inhabitants technical skills, their past experience in such a technical work as skilled or non-skilled, their availability in time/ working hours and so.

- > Distributing information sheets as flyers and informing people on the local meetings place and time.
- > Having a local meeting on NoReV service with local NGO and NoReV crew, explaining service's specialties, benefits and distributing information sheets and questionnaires to the inhabitants.
- > During the meeting the talks should be reported for feedback
- > Gathering the information sheets and questionnaires with the information;
- >> Inhabitants; technical skills, experiences as skilled and non-skilled work, their available time for initial visit, common training and working hours, their assumed total contribution in work.
- >> Houses; specialty, condition, needs in a priority order, details of the needs.

Hints:

Informing people should be convincing them for their own beneficiary and the organization will act as a facilitator in the whole stage. Observing the inner conflicts or limitations because of the social fabric of the area will be helpful to a more productive working process.

> Where and how do you think an informative meeting with the inhabitants. on NoReV service. can be?

> Do you need to split the information meeting into two or three groups and/or repeat the meeting at different times of the week for reaching every interested household?

> What kind of service do the interested households want to have?

> Sketch your information sheet & questionaire here:	
\	
>	
<i>'</i>	

PLANNING

In this stage, NoReV crew and local NGO will be planning the type of work and route for NoReV car will follow and will be giving what type of training and which kind of training they'll give to the people according to their primary needs and skills. They'll define the types and amount of interventions they plan to make in the area and make a work plan out of this list. This planning will have specific to do and to provide lists as outcome.

> Planning the type of work according to time (winter-summer), needs and resources with NoReV crew visits to the interested households.

- > Planning the route for NoReV car
- > Providing the necessary materials and preparing training sheets (one page explanatory texts/visuals
- > Informing the residents about the planned visit for training

Hints:

Make sure that people know how the plan is proceeding; especially about the parts they're involved such as confirming the date of training and type of work.

> How do you plan to make the initial visits of NOREV for inspection and to discuss the time schedule with them?

> How do you plan to the types of the works you can do according to season (winter-summer), resources, and needs?

> What will be the route for NoReV car?

> Chatab as atials your man, and your to do list bara.	_
> Sketch or stick your map, and your to-do-list here:	
>	
/	



This stage includes the NoReV crew giving the initial training (such as painting walls and the ceiling properly, fixing the windows and doors, fixing the leaking pipes, etc.) and distributing the one week material to the houses.

- > Giving the initial training
- > Distributing one week material
- > Giving periodic visits and distributing material
- > Taking notes on the visits
- > Getting the final checks

Hints:

NoReV crew should be clear in language when giving the training and show the work in details. Work plan can be discussed with the tenants. Questions, unforeseen problems, in summary, experiences during the application should be

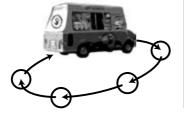
reported.

> How do you plan to give the initial training?

> How do you plan to distribute weekly material and necessary tools?

> How do you think NoReV

crew give periodic visits till
the finalization of the work to check
the process and to give material?



> How do you think to take the feedback of the process?	> What is your opinion about the finished work?
> now up you willing to take the locaback of the process:	Anything you still can add to make it better?
	Anything you don't duri du to make it bottor.
(((
/	//
[[[



This stage is combining the experience of application with the basic process manual. Main aim is to have more flawless further applications. Also information related to the implementation can be added as a case to the manual.

> Getting feedback from the application > Modifying the manual according to this feedback and comments of NGO, inhabitants, etc. How do you think to gather all the information compiled during the whole process?

> What is your opinion about the whole process?



> What would you make differently if you have another application area?



Future possibilities

This implementation, because of working on a community teamwork, may cause further collaborations like an institution giving educational courses, and/or for further interventions based on the same system, like more structural upgrading in the heating system or changing layout, etc.

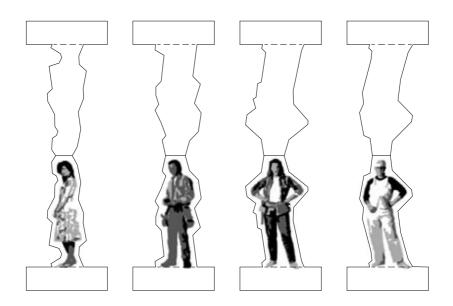
> Observing, documenting and participating the social change or change in future trends of the work area.

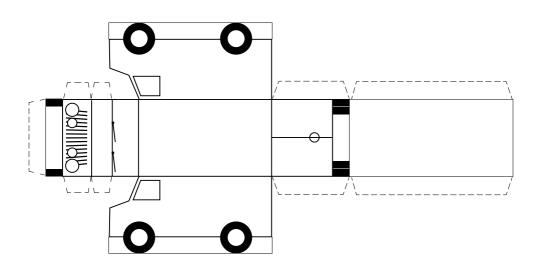
> Do you have any information or observation on a change/ collaboration/social change, caused by or during NOREV process?

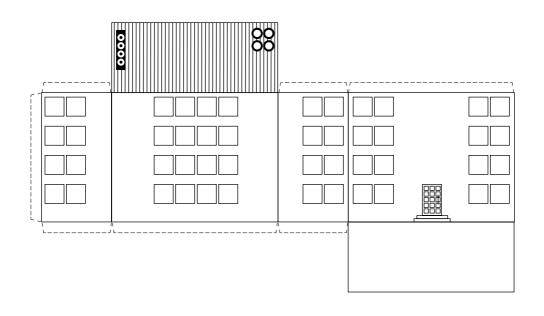
> Have you been asked for collaboration by an institution, NGO or municipality to make further interventions in the same area?

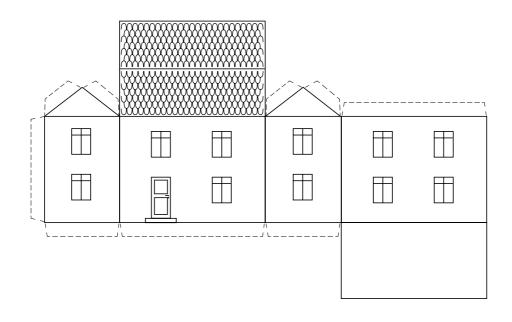


> Did you send your comments to roomservices@gmail.com?









This is a manual and design toolbox for setting up a mobile restoration service. With a step-by-step process and fill-in-forms the manual slowly grows and becomes a logg during the journey with collaborative notes, documenting in transparency. With great contribution from Oranssi and NIFCA, Helsinki © copyleft 2005 by Evren Uzer and Otto von Busch